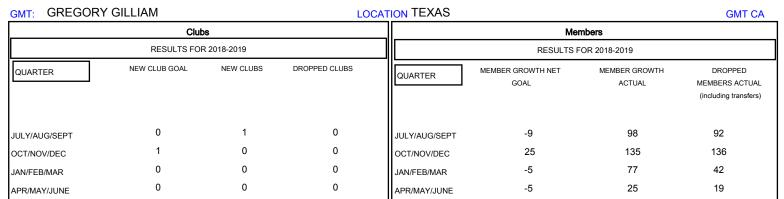
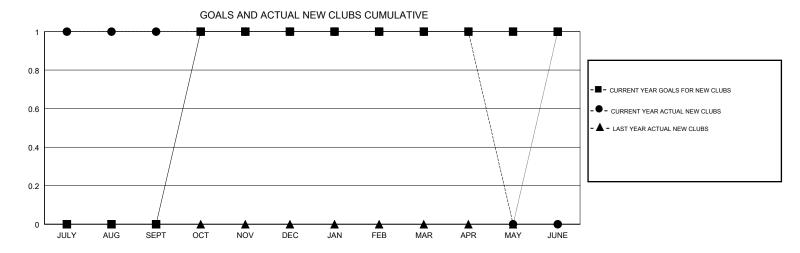


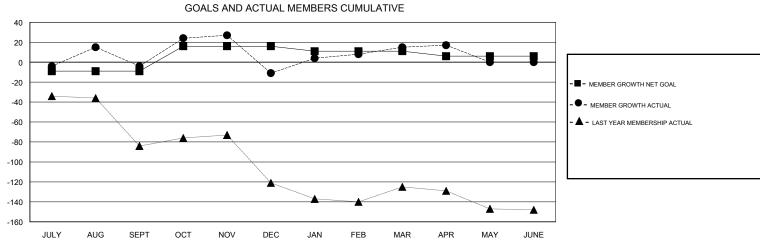
MONTHLY MEMBERSHIP PROGRESS REPORT

District 2 S3

Results as of: 04/30/2019







DROPPED CLUBS: 0 DROPPED MEMBERS		33 CLUBS OF 52 ADDED 1 OR MORE NEW MEMBERS	GENDER DISTRIBUTION MALE 1,210 (63.28%) FEMALE 702 (36.72%) Women Percentage Fiscal Year Goal: 40%	
DECEASED	20	CLICK HERE FOR CUMULATIVE MEMBERSHIP DATA	TOTAL FAMILY UNIT MEMBERS	324
CLUB CANCELLED	0		EANILY MEMBERS DAVING UM 5	164
OTHER	269		FAMILY MEMBERS PAYING HALF DUES	104
TOTAL	289			